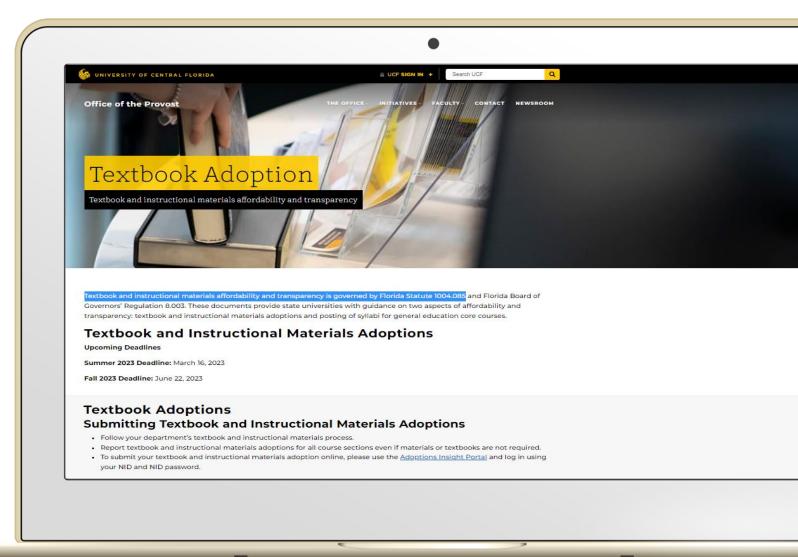


# UCF COURSE MATERIALS ADOPTION PROCESS

Instructions on submitting adoptions through the Adoptions and Insights Portal (AIP)

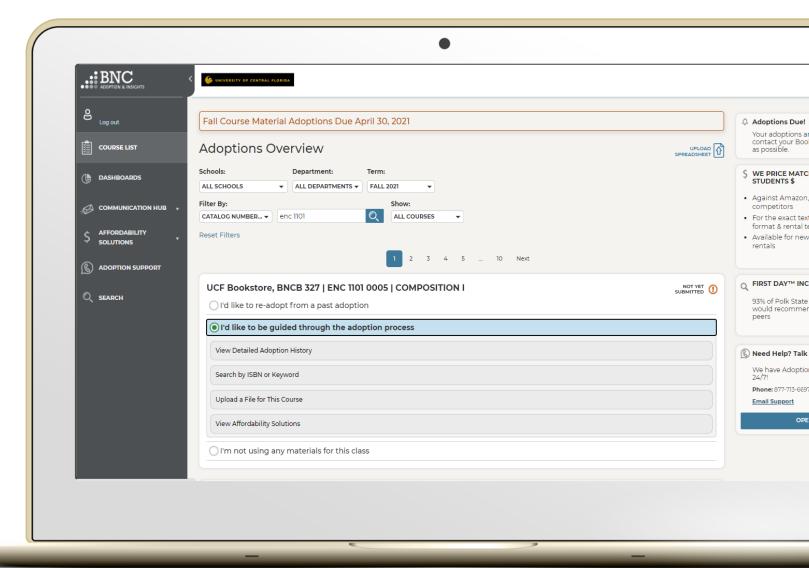
## **Adopting Course Materials**

- Click on the link found on the <u>UCF</u>
   Office of the <u>Provost</u> website for textbook adoptions
- To submit your textbook and instructional materials adoption online, please use the <u>Adoptions</u> <u>Insight Portal</u> and log in using your NID and NID password.
- Or visit aip.bncollege.com



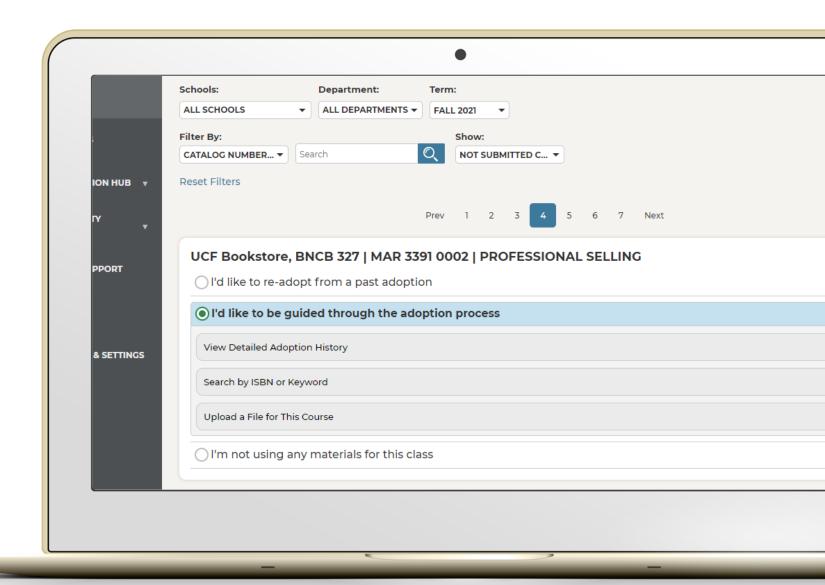
## **Adoptions & Insights Portal**

- Login to the Adoptions and Insights Portal (AIP) using your NID and NID Password
- Click on Course List (Found on the left column of the page.)
- Courses you are assigned to teach will be listed on the middle of the page.
- Find the course you would like to adopt for.
- Demo Video: <a href="https://www.youtube.com/watch?v">https://www.youtube.com/watch?v</a>=rTnuv7X63y8



## **Guided Adoptions**

- To find new course materials, select the "I'd like to be guided through the adoption process"
- View Detailed Adoption History by term, course, or professor
- You can also Search by Keyword or ISBN
- View textbook summary, pricing for students, and savings
- Select if book is Required or Recommended
- Click Add to Course to add as many ISBNs as you need before clicking Submit Adoption

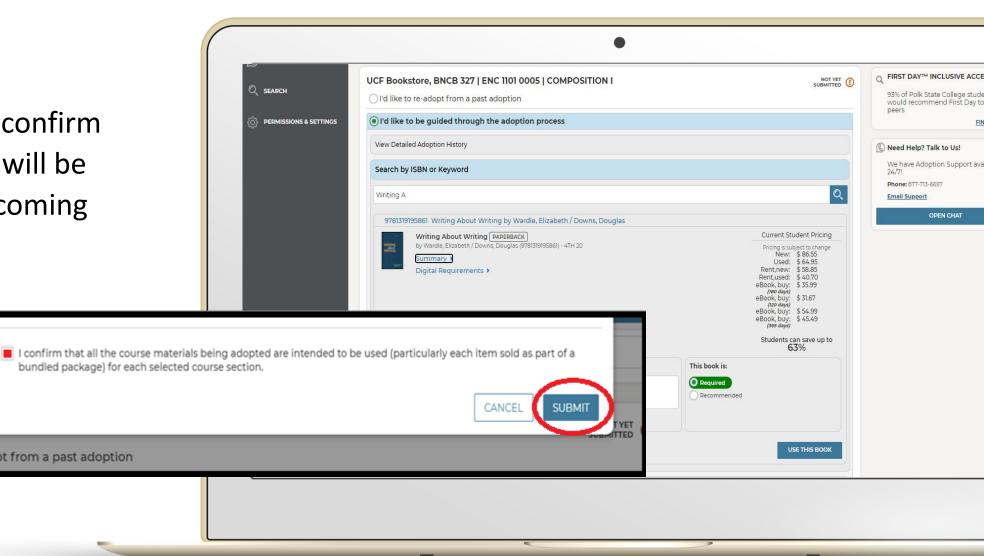


## **Confirming Materials**

pt from a past adoption

 Click the box to confirm these materials will be used for the upcoming semester.

Click Submit

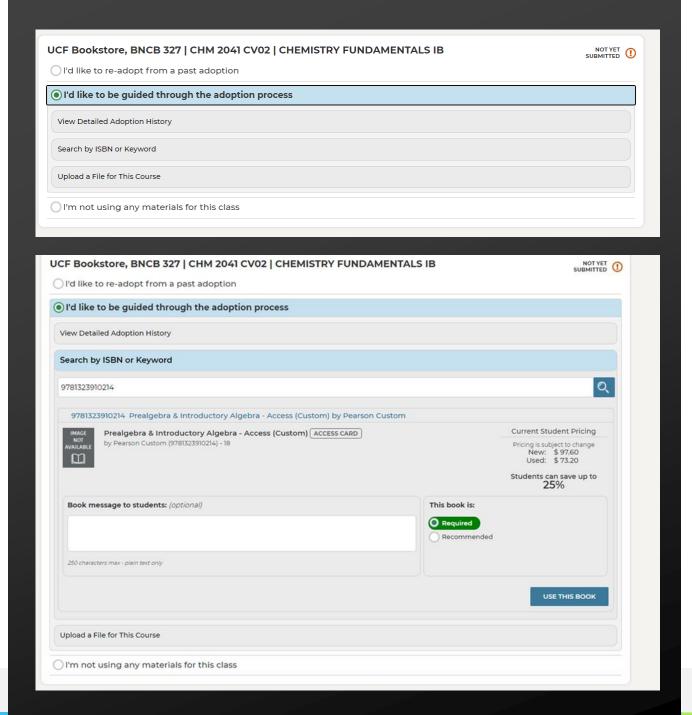




# UCF FIRST DAY ADOPTION PROCESS

After adopting your course materials in AIP

- Click on "I'd like to be guided through the adoption process"
- Click- Search by ISBN or Keyword
- Type in the ISBN that your students would use to purchase at the UCF Campus Store if they do not Opt-In.
  - Please note: Do not use the IA ISBN- the IA ISBN is used between the publisher and bookstore only.)
  - Verify the ISBN is courseware if using courseware for your course.
- Click Search- The title will appear.
- Choose if the material is required or recommended. Please note, only Required materials can be included in the First Day program.
- Book Message: Would like to participate in First Day.
- Click on "Use this book"
- Click "Submit Adoption"



- Complete the Inclusive Access Adoption Form to confirm your participation in First Day and the course materials being used.
- Please see the list of participating publishers on the UCF CDL First Day page: <a href="https://digitallearning.ucf.edu/ilab/aim/first-day/">https://digitallearning.ucf.edu/ilab/aim/first-day/</a>
- All materials have to be vetted for availability and pricing for the First Day Program.
- Materials will be available for Opt-In, three weeks before the semester begin.
- The Opt-In deadline is UCF's Add/Drop deadline.
- Please include sample messaging provided in the First Day Instructor Guide in your syllabus or as an announcement in Webcourses@UCF. It is important to include messaging for thirdparty billing students.



## **First Day**

Participating in the First Day program allows your students to have access a deeply discounted option for their required course materials.

## **Need AIP Help? Talk to Us!**

We have Adoption Support available 24/7!

Phone: 877-713-6697

 Contact <u>ilab@ucf.edu</u> or visit <u>https://digitallearning.ucf.edu/ilab/aim/</u> to learn more about affordable instructional material options at UCF.

### **UCF Campus Store Support**

By Phone (407) 823-3355

Email: textbooks@ucf.edu



# Thank you